SPECIFICATIONS:

CP435 COMPACT PRO DECK OVEN



CP435/1

Height: 53½" (136cm)



CP435/2

Height: 65¾" (167cm)



CP435/1 + CP435/2 Height: 80¾" (205cm)



CP435/2 + CP435/2 Height: 92½" (235cm)

The **Compact Pro** deck oven is the perfect choice for a successful restaurant with limited space. Use the compact pro as a primary oven for cooking pizza, or as a low consumption slice reheating oven.

For restaurants looking to offer gluten free pizzas, the smaller Compact Pro models can easily be added without a large space or resource commitment, while preventing cross contamination.

Available in five different sizes, the Compact Pro will suit any restaurant and become a part of the regular workflow. The Compact Pro is the ultimate small, practical, and powerful oven.

The compact pro comes with various deck sizes, including single and double decks, and can be installed with a 38.5" tall stainless steel oven stand (shown above).

Features:

- Maximum operating temperature of 842°F (450°C)
- Great for fresh and frozen bakery products
- Ideal for use as a dedicated gluten free oven
- Independent control of top and bottom heat
- Perfect heat distribution
- Thick fiberglass insulation to avoid heat dispersion
- Panoramic glass door and brightly lit interior
- Stainless steel façade
- Pyrometer for temperature control
- Safety thermostat
- Available stand
- Stackable up to four decks.

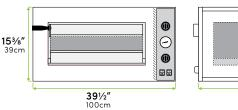


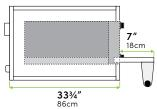


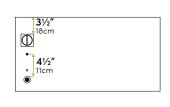
SPECIFICATIONS:

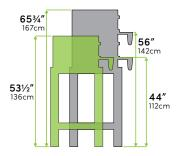
CP435 COMPACT PRO DECK OVEN

Single Deck

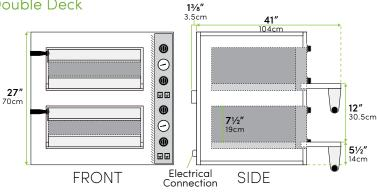


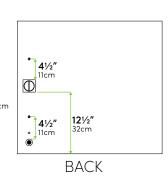


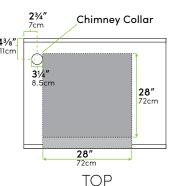




Double Deck







Note: Minimum clearances for the oven are 2in (50mm) on the oven's left, right, & back sides.

Deck Capacity

Model	Deck Size (In)		Deck Size (cm)		Pizza Capacity							Pan Capacity	
	W	D	W	D	8"	10"	12"	14"	16"	18"	20"	21"x15"	26"x18"
CP435	28	28	72	72	9	6	4	2	2	1	1	1	1

Overall Dimensions

	Dime	nsions	(Inch)	Dime	ensions	(cm)	Weight	
Model	W	D	Н	W	D	Н	Lb	Kg
CP435/1	391/2	33¾	15¾	100	86	39	209	95
CP435/2	391/2	33¾	27	100	86	70	348	158

Stand Dimensions

	Dimensions (Inch)			Dimensions (cm)			Weight	
 Model	W	D	Н	W	D	Н	Lb	Kg
ST-CP435	31½	25%	38	90	74	97	60	27

Total height with stand:

1 Deck=53"/136cm 2 Deck=65¾"/167cm

Electrical Information

	Power	Power Use/Hr			
Model	Voltage	Kw	Amp	KW	Amp
CP435/1	208/240V 1ph	5.2	25.5	3.2	14.5
CP435/2	208/240V 3ph	10.4	32	6.4	18

2 deck ovens use one electrical connection

Oven Shipping Dimensions

	Dimensions (Inch)			Dim	ensions	(cm)	Weight	
Model	W	D	Н	W	D	Н	Lb	Kg
CP435/1	401/2	37%	211/4	103	95	54	256	116
CP435/2	401/2	37%	33	103	95	84	397	180

Oven shipping dimensions do not include stand dimensions, please contact for stand shipping options



