SPECIFICATIONS:

CP430 COMPACT PRO DECK OVEN



CP430/1

Height: 53½" (136cm)



CP430/2

Height: 65¾" (167cm)



CP430/1 + CP430/2 Height: 80¾" (205cm)



CP430/2 + CP430/2 Height: 92½" (235cm)

The **Compact Pro** deck oven is the perfect choice for a successful restaurant with limited space. Use the compact pro as a primary oven for cooking pizza, or as a low consumption slice reheating oven.

For restaurants looking to offer gluten free pizzas, the smaller Compact Pro models can easily be added without a large space or resource commitment, while preventing cross contamination.

Available in five different sizes, the Compact Pro will suit any restaurant and become a part of the regular workflow. The Compact Pro is the ultimate small, practical, and powerful oven.

The compact pro comes with various deck sizes, including single and double decks, and can be installed with a 38.5" tall stainless steel oven stand (shown above).

Features:

- Maximum operating temperature of 842°F (450°C)
- Great for fresh and frozen bakery products
- Ideal for use as a dedicated gluten free oven
- Independent control of top and bottom heat
- Perfect heat distribution
- Thick fiberglass insulation to avoid heat dispersion
- Panoramic glass door and brightly lit interior
- Stainless steel façade
- Pyrometer for temperature control
- Safety thermostat
- Available stand
- Stackable up to four decks.

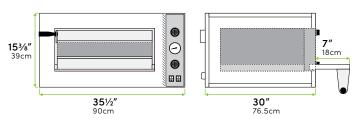




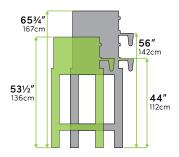
SPECIFICATIONS:

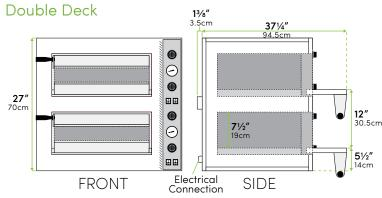
CP430 COMPACT PRO DECK OVEN

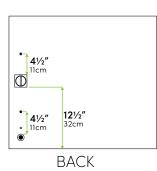
Single Deck

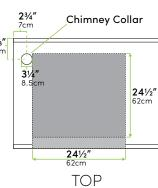












Note: Minimum clearances for the oven are 2in (50mm) on the oven's left, right, & back sides.

Deck Capacity

Model	Deck Size (In)		Deck Size (cm)		Pizza Capacity						Pan Capacity		
	W	D	W	D	8"	10"	12"	14"	16"	18"	20"	21"x15"	26"x18"
CP430	241/2	241/2	62	62	9	6	4	2	1	1	1	1	0

Overall Dimensions

	Dime	nsions	(Inch)	Dime	ensions	(cm)	Weight	
Model	W	D	Н	W	D	Н	Lb	Kg
CP430/1	35½	30	15¾	90	76.5	39	165	75
CP430/2	35½	30	27	90	76.5	70	277	126

Stand Dimensions

	Dimensions (Inch)			Dimensions (cm)			Weight	
Model	W	D	Н	W	D	Н	Lb	Kg
ST-CP430	31½	25%	38	90	74	97	53	24

Total height with stand:

1 Deck=53"/136cm 2 Deck=653/4"/167cm

Electrical Information

	Power	Power Use/Hr				
Model	Voltage	Kw	Amp	KW	Amp	
CP430/1	208/240V 1ph	5.03	5.03 24		13.5	
CP430/2	208/240V 1ph	10.06	48	5.6	27	

2 deck ovens use one electrical connection

Oven Shipping Dimensions

	Dimensions (Inch)			Dim	ensions	(cm)	Weight	
Model	W	D	Н	W	D	Н	Lb	Kg
CP430/1	36%	33½	211/4	93	85	54	205	93
CP430/2	36%	331/2	33	93	85	84	318	144

Oven shipping dimensions do not include stand dimensions, please contact for stand shipping options



