

# NAPOLI-135 ROTATING OVEN

#### Code:

#### • N-135

# Baking Surface:

Rotating

# Fuel Options:

- N-135W-Wood
- N-135G-Gas
- N-135C-Combi

#### Overview

This latest addition to our wood-fired pizza ovens has already seduced pizza makers across Europe and North America. Its bold shape and vibrant style makes the Napoli the perfect focal point in your restaurant and a great conversation piece for your patrons.

Rotating ovens are ideal for fast-paced, high volume baking while still emphasizing production quality. It allows you to minimize the number of staff required, and maximize the use of your workspace.

### Pizza Capacity

| 8" | 10" | 12" | 14" | 16" | 18" | 20" |
|----|-----|-----|-----|-----|-----|-----|
| 27 | 19  | 13  | 8   | 7   | 5   | 4   |

#### Standard Features

- Constructed with vibrated refractory stone
- Suitable for various foods: pizza, pita, bread, slow cooking meat & fish
- Heats up rapidly up to 950° Fahrenheit (510°C)
- Efficient temperature maintenance with no heat loss
- · Heavy duty steel stand
- · Rotating refractory stone baking surface
- Touch screen rotation controller, also controls gas on gas equipped ovens.

#### Certification

• ETL approved for Canada/USA

# Warranty Information

- 4 Year deck and dome refractory stone warranty
- 1 Year parts and labour warranty



Images for demonstrative purposes only. Equipment shown may not be included in your custom quote. Images are not to scale. Consult quote for custom options.

#### Standard Finish

- Plain unfinished
- Additional colours or finishes are extra (see quote)

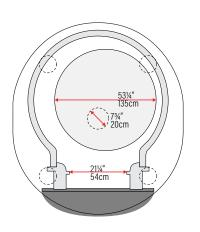
# **Customization Options**

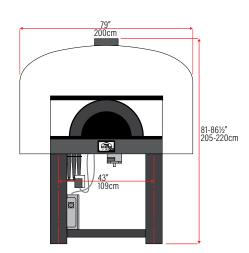
- Delivered assembled or assembled on site.
- Custom mosaic colour, pattern and branding
- Several door options, sizes and colours available (See brochure)
- Granite mantle
- Left or right burner position (gas/combi ovens)
- Propane or Natural Gas (gas/combi ovens)
- Debris collector
- Oven tools

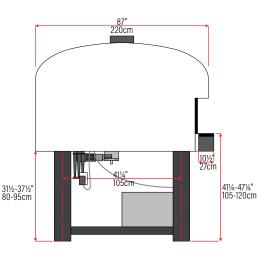




# NAPOLI-135 ROTATING OVEN N-135





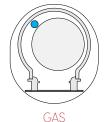


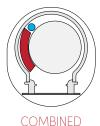
Clearance requirement is 3" (8cm) on all sides and 6" (16cm) on the top. Optional granite mantle pictured

#### **Fuel Position**

Left side standard, right side optional.







Gas Requirements (if equipped)

- 99,000 BTUs, 3/4" NPT
- Inlet pressure for natural gas 7" water column
- Inlet pressure for liquid propane gas 11" water column

Gas components must be accessible at all times for maintenance purposes.

## Venting Requirements

| Vent Type   | Wood | Gas      | Combi |
|-------------|------|----------|-------|
| Direct Vent | ✓    | ✓        | ✓     |
| Hood Vent   |      | <b>✓</b> |       |

- The oven is vented through a 73/4" round duct collar.
- Direct Venting requires a double wall chimney pipe.
- Direct vent flue adapter available: 73/4"-8"
- Hood Venting requires installation under a type 1 exhaust hood. Installation & venting is subject to the local authorities approval.

Oven base height is 81"(205cm). The legs may be extended by 5%"(15cm) to increase height to 86%"(220cm) & the deck to 47%"(120cm).

#### **Electrical Information**

All rotating ovens supplied with a state-of-the-art touch screen controller to control rotation, and gas if equipped.

| Controller   | Power       | Plug         | Cord |       |
|--------------|-------------|--------------|------|-------|
| Touch Screen | 220V/1phase | NEMA 6-15P ⊕ | 9'   | 274cm |

# Size Specifications

#### Oven Specifications

| Baking Area | Width | Depth | Height | Weight  |
|-------------|-------|-------|--------|---------|
| ø 53¼"      | 79"   | 87"   | 81"    | 4450Lbs |
| ø 135cm     | 200cm | 220cm | 205cm  | 2000Kg  |

#### Shipping Specifications (Assembled in crate)

| Width | Depth | Height | Weight  |
|-------|-------|--------|---------|
| 85"   | 93"   | 86"    | 4917Lbs |
| 217cm | 237cm | 218cm  | 2230Kg  |

#### Shipping Specifications (Unassembled in crates)

|         | Width | Depth | Height | Weight  |
|---------|-------|-------|--------|---------|
| Crate 1 | 82"   | 54"   | 87"    | 5292Lb  |
|         | 208cm | 138cm | 221cm  | (Total) |
| Crate 2 | 74"   | 61"   | 63"    | 2400Kg  |
|         | 188cm | 156cm | 161cm  | (Total) |

Shipping weight and dimensions are approximate and will change based on tiling selection, sill inclusion and fuel type.

